A World of Worlds







Table of Contents

A World of Words

Objects in the Bedroom Objects in the Bathroom Objects in the Kitchen Objects in the Backyard Circle What Belongs #1 Fall Winter Circle What Belongs #2 **Preschool Categorizing** Fruit Bowl Mixup Salad Bowl Mixup Find the Differences #1 Find the Differences #2 Write and Draw Sight Words #1 Write and Draw Sight Words #2 Learning Sight Words Wind Sun Rain

Certificate of Completion



Kris the Koala is cleaning his house!

Can you help him put away the objects that belong in the **bedroom**?

Circle the objects that belong in the **bedroom**.





Kris the Koala is cleaning his house!

Can you help him put away the objects that belong in the **bathroom**?

Circle the objects that belong in the **bathroom**.





The Kitchen

Kris the Koala is cleaning his house!
Can you help him put away the objects that belong in the **kitchen**?
Circle the objects that belong in the **kitchen**.





Kris the Koala is cleaning his house!

Can you help him put away the objects that belong in the backyard?

Circle the objects that belong in the backyard.



CIRCLE WHAT BELONGS

CIRCLE WHAT YOU SEE ON A RAINY DAY.





In the fall it is cool and maybe even windy! Circle the clothes you wear in the fall.







In the winter it is cold and sometimes it snows! Circle the clothes you wear in the winter.













CIRCLE WHAT BELONGS

CIRCLE WHAT YOU SEE ON A SUNNY DAY.





Cut out the squares below. Then paste them into the correct box.





















Insect


Animal

Fruit Bowl Mixup

There are a few items that don't belong in the fruit bowl. Can you guess which ones they are?

Directions
Note: This worksheet is best if printed out in color.

- 1. Cut out the bowl and the items that belong in it.
- 2. Arrange the correct items in the bowl.
- 3. When you are happy with your arrangement, you can use a glue stick to paste everything onto another piece of paper.




Salad Bowl Mixup

There are a few items that don't belong in the salad bowl. Can you guess which ones they are?


Directions

- best if printed out in color.
- 1. Cut out the bowl and the items that belong in it.
- 2. Arrange the correct items in the bowl.
- 3. When you are happy with your arrangement, you can use a glue stick to paste everything onto another piece of paper.



Find the Differences


Can you find 10 differences between these pictures?





Find the Differences

Can you find 10 differences between these pictures?





Write and Draw Sight Words

Look at the sight word, trace the dotted lines, then write it yourself!



The sheep ____up the hill.

Draw where you like to walk.

Write and Draw Sight Words

Look at the sight word, trace the dotted lines, then write it yourself!



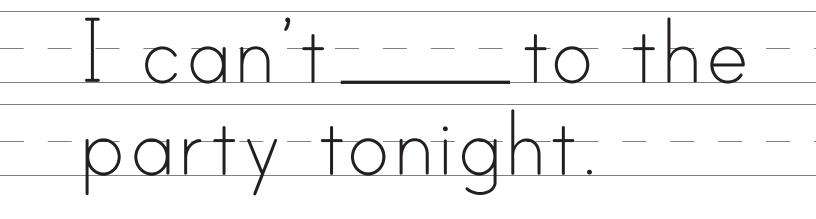
She ____up the hill.

Color the word "ran."



Learning Sight Words


Use the sight word "go" to fill in the blanks to complete each sentence



In five minutes we are going to ____.

Red means stop,
green means





The Sun is a very hot star. It gives the Earth heat, light, and energy.



When water in the air gets too heavy it falls to the earth in the form of rain.

